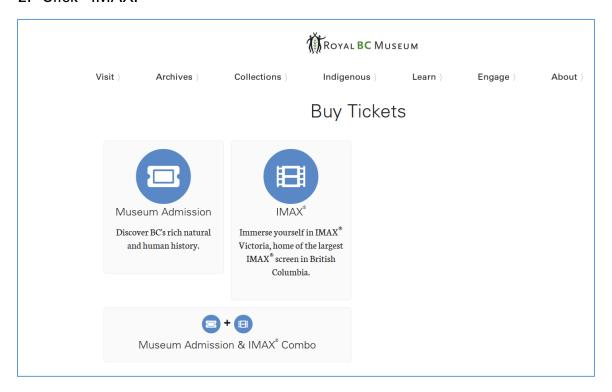
Thank you for visiting IMAX® Victoria at the Royal BC Museum! Follow the steps below to get your IMAX® annual pass holder tickets.

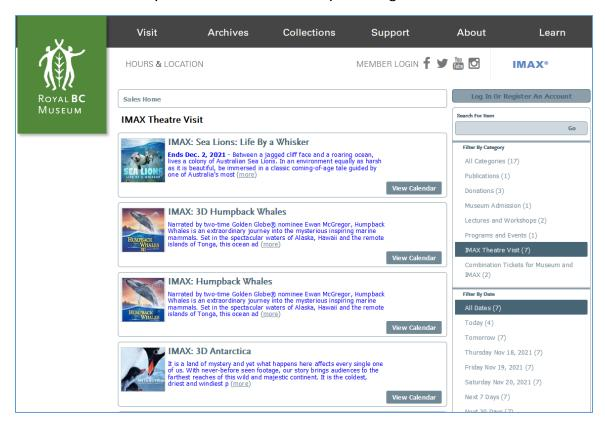
1. Visit www.imaxvictoria.com. In the top right corner of the screen, click the red button labelled "BUY TICKETS."



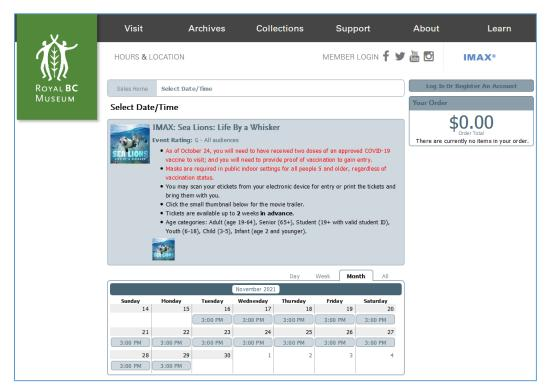
2. Click "IMAX."



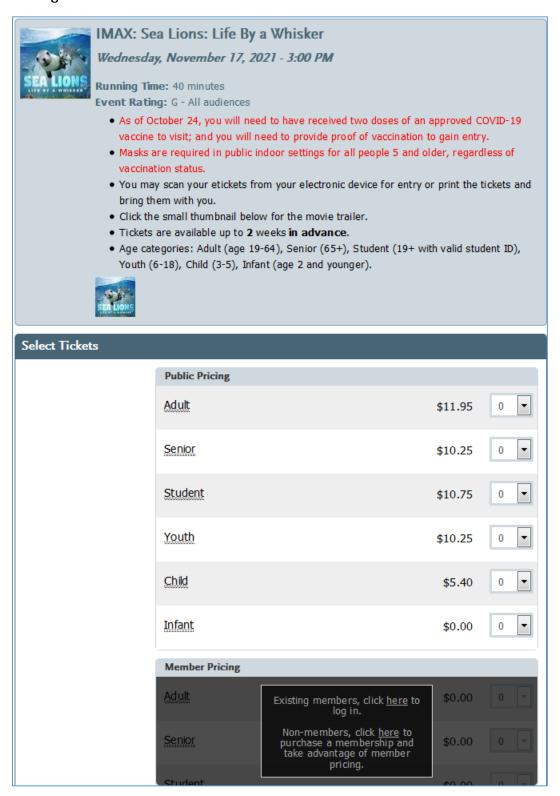
3. Select the film you would like to see by clicking "View Calendar."



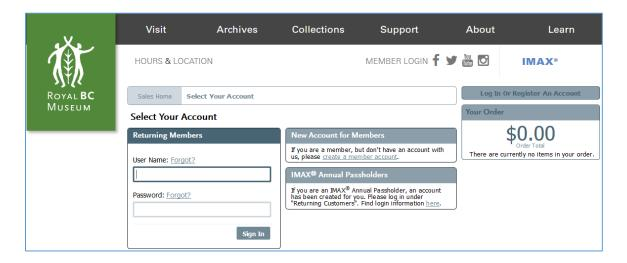
4. Select your preferred date and showtime.



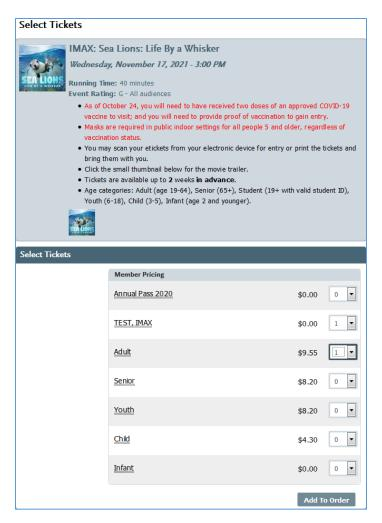
5. Near the bottom of the page, click "Member Pricing." You will be prompted to log in.



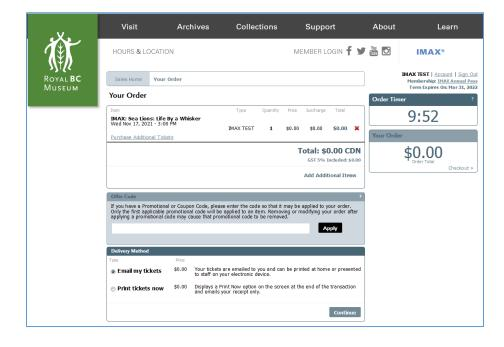
6. Enter your username and password. If you can't recall your login information, contact the Royal BC Museum box office for support by calling (250) 356-7226 EXT 1, or email the IMAX® sales and membership coordinator: kcowl@royalbcmuseum.bc.ca.



7. After logging in, you will be prompted to add your own ticket, as well as tickets for any non-annual passholder guests who may be joining you, at a discounted rate!

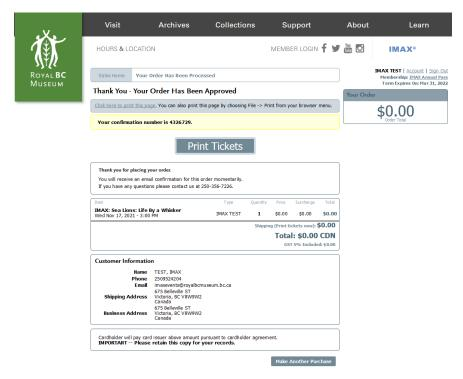


Confirm your order, and select either "Email my tickets" or "Print tickets now".



If you would like to select more than one film, click "Sales Home" to bring you back to the previous page where you may select another film. After making this selection, you will be brought back to "Your Order" and both films will be included.

Your confirmation number will appear in a yellow bar near the top. As a back-up, it's a good idea to record this number and bring it with you as the Box Office will be able to look up your transaction with that number.



If you would like to select tickets for more than one Annual Passholder, simply repeat the process logged in as the second person.

For any more inquiries, please contact the Box Office at (250) 356-7226 EXT 1.

We hope you enjoy your IMAX experience!